

SCORE BY QUARTERS

| Team | 1st | 2nd | 3rd | 4th | Total |
|-------------|-----|-----|-----|-----|-------|
| Arizona St. | 0 | 7 | 0 | 0 | 7 |
| Washington | 0 | 3 | 0 | 12 | 15 |

SCORING SUMMARY

| Qtr | Time | Scoring Play | V-H |
|-----|-------|--|------|
| 2nd | 04:22 | ASU - #4 C.Skattebo 1 yd rush (#37 D.Longhetto kick), 8-53, 04:28 | 7-0 |
| 2nd | 00:12 | WASH - #95 G.Gross 24 yd FG, 11-73, 04:04 | 7-3 |
| 4th | 12:28 | WASH - #95 G.Gross 47 yd FG, 7-40, 02:03 | 7-6 |
| 4th | 08:11 | WASH - #3 M.Powell 89 yd interception return (pass from #1 R.Odunze failed), 04:17 | 7-12 |
| 4th | 03:17 | WASH - #95 G.Gross 24 yd FG, 8-62, 03:02 | 7-15 |

TIME DETAILS

Kickoff time: 07:45 PM End of Game: 11:07 PM Total elapsed: 03:21

OFFICIALS

Referee: Jeff Daniels Umpire: Brad Robinson Linesman: Darryl Johnson Line judge: Jon Stabile Back judge: Antony Little Field judge: Steve Currie Side judge: Wes Booker Center judge: Dwayne Johnson

WEATHER

Weather: Rain 54 F Wind: North 5 mph





FULL GAME

ARIZONA ST.

| RUSHING | | | No. | G | ain | Loss | Ne | t 1 | D | Lg | Avg |
|------------------|------|------|-----|------------|-----|-------|------|-----|-----|--------------|------|
| DeCarlos Brooks | | | 10 | | 63 | 0 | 63 | i | 0 | 16 | 6.3 |
| Cam Skattebo | | | 11 | | 51 | 0 | 51 | | 1 | 11 | 4.6 |
| Trenton Bourguet | | | 5 | | 27 | 5 | 22 | | 0 | 17 | 4.4 |
| Elijhah Badger | | | 2 | | 7 | 1 | 6 | | 0 | 7 | 3.0 |
| Kyson Brown | | | 1 | | 4 | 0 | 4 | | 0 | 4 | 4.0 |
| Xavier Guillory | | | 1 | | 0 | 0 | 0 | | 0 | 0 | 0.0 |
| TEAM | | | 1 | | 0 | 1 | -1 | | 0 | 0 | -1.0 |
| | Tota | ls: | 31 | 1 | 152 | 7 | 14 | 5 | 1 | 17 | 4.7 |
| PASSING | | | C | -A- | -1 | Yds | TD |) I | _or | ng | Sack |
| Trenton Bourguet | | | 26 | 6-47 | 7-1 | 196 | 0 | | 34 | ł | 0 |
| | Tot | als: | 26 | 6-47 | 7-1 | 196 | 0 | | 34 | L | 0 |
| RECEIVING | | | TA | R | No. | Yard | Is ۱ | AC | ; 1 | D | Long |
| Elijhah Badger | | | 1 | 1 | 8 | 50 | | 16 | | 0 | 34 |
| Bryce Pierre | | | 4 | | 4 | 29 | | 13 | | 0 | 13 |
| Jalin Conyers | | | 7 | | 3 | 41 | | 30 | | 0 | 15 |
| Melquan Stovall | | | 4 | | 3 | 32 | | 10 | | 0 | 17 |
| Cam Skattebo | | | 3 | | 3 | 25 | | 31 | | 0 | 14 |
| Xavier Guillory | | | 6 | | 3 | 4 | | 6 | | 0 | 4 |
| Troy Omeire | | | 7 | | 1 | 9 | | 3 | | 0 | 9 |
| DeCarlos Brooks | | | 1 | | 1 | 6 | | 1 | | 0 | 6 |
| Shawn Charles | | | 1 | | 0 | 0 | | 0 | | 0 | 0 |
| | Tot | als: | 44 | 4 | 26 | 196 | 5 | 110 | | 0 | 34 |
| PUNTING | | | No | | Yds | Avg | j L | ong | ļ | In20 | тв |
| Dario Longhetto | | | 2 | | 86 | 43.0 |) | 49 | | 1 | 0 |
| Cam Skattebo | | | 2 | | 69 | 34.5 | 5 | 40 | | 1 | 0 |
| | Tot | als: | 4 | | 155 | 38.8 | 3 | 49 | | 2 | 0 |
| RETURNS | | Pu | nt | | | Kicko | ff | | Ir | nterc | ept |
| | No | Yd | s L | .g | No | Yds | Lg | | lo | Yds | s Lg |
| Michael Matus | 0 | 0 | | 0 | 1 | 4 | 4 | | 0 | 0 | 0 |
| Elijhah Badger | 0 | 0 | | 0 | 1 | 12 | 12 | 2 | 0 | 0 | 0 |
| Ro Torrence | 0 | 0 | | 0 | 0 | 0 | 0 | | 1 | 0 | 0 |
| Shamari Simmons | 0 | 0 | (| 0 | 0 | 0 | 0 | | 1 | 0 | 0 |
| Totals: | 0 | 0 | (| 0 | 2 | 16 | 12 | : | 2 | 0 | 0 |
| FIELD GOALS | | | Q | tr | Ti | me | Dist | t | | Resu | ult |
| Dario Longhetto | | | 15 | st | 08 | :12 | 31 | | Ν | <i>I</i> ISS | ED |
| Dario Longhetto | | | Зr | d | 03 | :37 | 43 | | B | LOCI | KED |
| | | | | | | | | | | | |
| KICKOFFS | | | No |) . | Ya | ards | A١ | /g | ٦ | В | OB |
| Daria Langhatta | | | 0 | | | 04 | 60 | - | | <u>ہ</u> | 0 |

| Dario Longhetto | 2 | 124 | | 62.0 | 0 | 0 |
|-----------------|------|-----|----|------|----|-------|
| ALL-PURPOSE | Rush | Rcv | KR | PR | IR | Total |
| Cam Skattebo | 51 | 25 | 0 | 0 | 0 | 76 |
| DeCarlos Brooks | 63 | 6 | 0 | 0 | 0 | 69 |
| Elijhah Badger | 6 | 50 | 12 | 0 | 0 | 68 |
| Jalin Conyers | 0 | 41 | 0 | 0 | 0 | 41 |

FUMBLES


Arizona St. - Trenton Bourguet 1-0 Washington - Michael Penix Jr. 2-1,Ja'Lynn Polk 1-1

| RUSHING | No. | Gain | Loss | Net | TD | Lg | Avg |
|-------------------|-----|------|------|-----|----|----|------|
| Will Nixon | 1 | 13 | 0 | 13 | 0 | 13 | 13.0 |
| Dillon Johnson | 8 | 18 | 12 | 6 | 0 | 13 | 0.8 |
| Michael Penix Jr. | 2 | 0 | 1 | -1 | 0 | 0 | -0.5 |
| TEAM | 1 | 0 | 2 | -2 | 0 | 0 | -2.0 |
| Ja'Lynn Polk | 1 | 0 | 3 | -3 | 0 | 0 | -3.0 |
| Totals: | 13 | 31 | 18 | 13 | 0 | 13 | 1.0 |

| PASSING | | C-A | -1 | Yds | TD | L | ong | Sack |
|-------------------|---------|------|-----|------|-----|----|-----|------|
| Michael Penix Jr. | | 27-4 | 2-2 | 275 | 0 | | 21 | 0 |
| | Totals: | 27-4 | 2-2 | 275 | 0 | | 21 | 0 |
| RECEIVING | | TAR | No. | Yard | s Y | AC | TD | Long |
| Ja'Lynn Polk | | 13 | 9 | 102 | 4 | 11 | 0 | 21 |
| Rome Odunze | | 9 | 5 | 82 | : | 37 | 0 | 21 |
| Jack Westover | | 4 | 3 | 34 | - | 17 | 0 | 21 |
| Giles Jackson | | 5 | 3 | 16 | | 11 | 0 | 7 |
| Denzel Boston | | 3 | 2 | 16 | | 3 | 0 | 9 |
| Will Nixon | | 2 | 2 | 10 | | 13 | 0 | 9 |
| Dillon Johnson | | 2 | 2 | 9 | | 7 | 0 | 5 |
| Devin Culp | | 2 | 1 | 6 | | 4 | 0 | 6 |
| | Totals: | 40 | 27 | 275 | 1 | 33 | 0 | 21 |

| PUNTING | No. | Yds | Avg | Long | In20 | ΤВ |
|------------------|-----|-----|------|------|------|----|
| Jack McCallister | 3 | 110 | 36.7 | 39 | 0 | 0 |
| Totals: | 3 | 110 | 36.7 | 39 | 0 | 0 |

| RETURNS | | Punt | t | ł | Kickof | f | Intercept | | | |
|-------------------|----|------|------|----|--------|------|-----------|-----|-------|--|
| | No | Yds | Lg | No | Yds | Lg | No | Yds | s Lg | |
| Giles Jackson | 2 | 10 | 7 | 0 | 0 | 0 | 0 | 0 | 0 | |
| Dominique Hampton | 1 | 3 | 3 | 0 | 0 | 0 | 0 | 0 | 0 | |
| Daniyel Ngata | 0 | 0 | 0 | 2 | 42 | 22 | 0 | 0 | 0 | |
| Mishael Powell | 0 | 0 | 0 | 0 | 0 | 0 | 1 | 89 | 89 | |
| Totals: | 3 | 13 | 7 | 2 | 42 | 22 | 1 | 89 | 89 | |
| FIELD GOALS | | | Qtr | т | ime | Di | st | Re | sult | |
| Grady Gross | | | 2nd | 0 | 0:12 | 24 | 4 | GC | OD | |
| Grady Gross | | | 4th | 13 | 2:28 | 4 | 7 | GC | OD | |
| Grady Gross | | | 4th | 0 | 3:17 | 24 | 4 | GC | OD | |
| KICKOFFS | | | No. | Ya | rds | Avg | 1 | ГВ | OB | |
| Grady Gross | | | 5 | 29 | 98 | 59.6 | 5 | 2 | 0 | |
| ALL-PURPOSE | | | Rush | Rc | v KF | R P | RI | R | Total | |
| Ja'Lynn Polk | | | -3 | 10 | 2 0 | C |) | 0 | 99 | |
| Mishael Powell | | | 0 | 0 | 0 | C |) 8 | 39 | 89 | |
| Rome Odunze | | | 0 | 82 | 0 | C |) | 0 | 82 | |
| Daniyel Ngata | | | 0 | 0 | 42 | 2 0 |) | 0 | 42 | |





| FULL GAME | ASU | WASH |
|--|-----------------|-----------------|
| FIRST DOWNS | 20 | 17 |
| Rushing | 10 | 3 |
| Passing | 8 | 11 |
| Penalty | 2 | 3 |
| NET YARDS RUSHING | 145 | 13 |
| Rushing Attempts | 31 | 13 |
| Average Per Rush | 4.7 | 1.0 |
| Rushing Touchdowns | 1 | 0 |
| Yards Gained Rushing | 152 | 31 |
| Yards Lost Rushing | 7 | 18 |
| NET YARDS PASSING | 196 | 275 |
| Completions-Attempts-Int | 26-47-1 | 27-42-2 |
| Average Per Attempt | 4.2 | 6.5 |
| Average Per Completion | 7.5 | 10.2 |
| Passing Touchdowns | 0 | 0 |
| TOTAL OFFENSE YARDS | 341 | 288 |
| Total offense plays | 78 | 55 |
| Average Gain Per Play | 4.4 | 5.2 |
| Fumbles: Number-Lost | 1-0 | 3-2 |
| Penalties: Number-Yards | 7-71 | 5-51 |
| PUNTS-YARDS | 4-155 | 3-110 |
| Average Yards Per Punt | 38.8 | 36.7 |
| Net Yards Per Punt | 35.5 | 36.7 |
| Inside 20 | 2 | 0 |
| 50+ Yards | 0 | 0 |
| Touchbacks | 0 | 0 |
| Fair catch | 0 | 3 |
| KICKOFF-YARDS | 2-124 | 5-298 |
| Average Yards Per Kickoff | 62.0 | 59.6 |
| Net Yards Per Kickoff | 41 | 41.4 |
| Touchbacks | 0 | 2 |
| Fair Catch Yards | 0 | 25 |
| Punt returns: Number-Yards-TD | 0-0-0 | 3-13-0 |
| Average Per Return | 0.0 | 4.3 |
| Kickoff returns: Number-Yds-TD | 2-16-0 | 2-42-0 |
| | 8.0 | 21.0 |
| Average Per Return Interceptions: Number-Yds-TD | 2-0-0 | 1-89-1 |
| | | |
| Fumble Returns: Number-Yds-TD | 0-0-0 | 0-0-0 0 |
| Miscellaneous Yards | 0 | |
| Possession Time 1st Quarter | 37:29 | 22:31 |
| | 09:51 | 05:09 |
| 2nd Quarter | 07:57 | 07:03 |
| 3rd Quarter | 10:19 | 04:41 |
| 4th Quarter | 09:22 | 05:38 |
| Third-Down Conversions | 5-17 | 3-11 |
| Fourth-Down Conversions | 2-6 | 0-0 |
| Red-Zone Scores-Chances | 1-3 | 2-3 |
| Touchdowns | 2-3 | 0-3 |
| Field goals | 0-3 | 2-3 |
| Sacks By: Number-Yards | 0-0 | 0-0 |
| PAT Kicks | 1-1 | 0-0 |
| | | 01 |
| | 0-0 | 0-1 |
| 2Pts Conversions Field Goals Points off Turnover | 0-0 0-2 7 | 0-1 3-3 6 |





FULL GAME ARIZONA ST.

| # Name | Solo | Ast | Total | Sacks-Yds | TFL-Yds | FF | FR-Yds | Int-Yds | BrUp | Blks | QBH |
|---------------------|--------|-----|-------|-----------|---------|----|--------|---------|------|------|-----|
| 22 Caleb McCullough | 6 | 2 | 8 | 0.0-0 | 1.5-3 | 0 | 0-0 | 0-0 | 1 | 0 | 0 |
| 10 Ed Woods | 6 | 0 | 6 | 0.0-0 | 1.0-5 | 1 | 0-0 | 0-0 | 0 | 0 | 0 |
| 14 Alphonso Taylor | 5 | 0 | 5 | 0.0-0 | 0.0-0 | 0 | 0-0 | 0-0 | 0 | 0 | 0 |
| 1 Jordan Clark | 5 | 0 | 5 | 0.0-0 | 0.0-0 | 0 | 0-0 | 0-0 | 0 | 0 | 0 |
| 9 Ro Torrence | 3 | 0 | 3 | 0.0-0 | 0.0-0 | 0 | 0-0 | 1-0 | 0 | 0 | 0 |
| 4 Demetries Ford | 2 | 0 | 2 | 0.0-0 | 0.0-0 | 0 | 0-0 | 0-0 | 0 | 0 | 0 |
| 92 Sam Benjamin | 1 | 0 | 1 | 0.0-0 | 0.0-0 | 0 | 0-0 | 0-0 | 0 | 0 | 0 |
| 6 Macen Williams | 1 | 0 | 1 | 0.0-0 | 0.0-0 | 0 | 0-0 | 0-0 | 0 | 0 | 0 |
| 96 Anthonie Cooper | 1 | 0 | 1 | 0.0-0 | 0.0-0 | 0 | 0-0 | 0-0 | 0 | 0 | 0 |
| 0 Dashaun Mallory | 1 | 0 | 1 | 0.0-0 | 1.0-2 | 0 | 0-0 | 0-0 | 2 | 0 | 0 |
| 7 Shamari Simmons | 1 | 0 | 1 | 0.0-0 | 0.0-0 | 0 | 1-0 | 1-0 | 1 | 0 | 0 |
| 19 Keith Abney II | 1 | 0 | 1 | 0.0-0 | 0.0-0 | 0 | 0-0 | 0-0 | 0 | 0 | 0 |
| 91 Michael Matus | 1 | 0 | 1 | 0.0-0 | 0.0-0 | 0 | 0-0 | 0-0 | 0 | 0 | 0 |
| 66 James Djonkam | 1 | 0 | 1 | 0.0-0 | 0.0-0 | 0 | 0-0 | 0-0 | 0 | 0 | 0 |
| 15 Elijah O'Neal | 1 | 0 | 1 | 0.0-0 | 1.0-3 | 0 | 0-0 | 0-0 | 0 | 0 | 0 |
| 32 Prince Dorbah | 1 | 0 | 1 | 0.0-0 | 0.0-0 | 0 | 0-0 | 0-0 | 0 | 0 | 0 |
| 82 Tre Brown | 1 | 0 | 1 | 0.0-0 | 0.0-0 | 0 | 0-0 | 0-0 | 0 | 0 | 0 |
| 5 Chris Edmonds | 0 | 1 | 1 | 0.0-0 | 0.0-0 | 0 | 0-0 | 0-0 | 0 | 0 | 0 |
| 1 Xavier Guillory | 0 | 1 | 1 | 0.0-0 | 0.0-0 | 0 | 0-0 | 0-0 | 0 | 0 | 0 |
| 2 Elijhah Badger | 0 | 1 | 1 | 0.0-0 | 0.0-0 | 0 | 0-0 | 0-0 | 0 | 0 | 0 |
| 24 Tate Romney | 0 | 1 | 1 | 0.0-0 | 0.5-2 | 0 | 0-0 | 0-0 | 0 | 0 | 0 |
| 99 C.J. Fite | 0 | 0 | 0 | 0.0-0 | 0.0-0 | 0 | 1-0 | 0-0 | 0 | 0 | 0 |
| Tota | als 38 | 6 | 44 | 0.0-0 | 5.0-15 | 1 | 2-0 | 2-0 | 4 | 0 | 0 |

WASHINGTON

| # | Name | | Solo | Ast | Total | Sacks-Yds | TFL-Yds | FF | FR-Yds | Int-Yds | BrUp | Blks | QBH |
|----|--------------------|--------|------|-----|-------|-----------|---------|----|--------|---------|------|------|-----|
| 1 | Jabbar Muhammad | | 6 | 1 | 7 | 0.0-0 | 2.0-6 | 0 | 0-0 | 0-0 | 0 | 0 | 0 |
| 5 | Edefuan Ulofoshio | | 4 | 3 | 7 | 0.0-0 | 0.0-0 | 0 | 0-0 | 0-0 | 0 | 0 | 0 |
| 7 | Dominique Hampton | | 3 | 4 | 7 | 0.0-0 | 0.0-0 | 0 | 0-0 | 0-0 | 0 | 0 | 0 |
| 20 | Asa Turner | | 2 | 3 | 5 | 0.0-0 | 0.0-0 | 0 | 0-0 | 0-0 | 0 | 0 | 0 |
| 4 | Zion Tupuola-Fetui | | 4 | 0 | 4 | 0.0-0 | 1.0-3 | 0 | 0-0 | 0-0 | 0 | 0 | 0 |
| 25 | Elijah Jackson | | 3 | 1 | 4 | 0.0-0 | 1.0-5 | 0 | 0-0 | 0-0 | 2 | 1 | 0 |
| 11 | Alphonzo Tuputala | | 3 | 1 | 4 | 0.0-0 | 0.0-0 | 0 | 0-0 | 0-0 | 0 | 0 | 0 |
| 42 | Carson Bruener | | 3 | 0 | 3 | 0.0-0 | 0.0-0 | 0 | 0-0 | 0-0 | 1 | 0 | 0 |
| 55 | Jacob Bandes | | 3 | 0 | 3 | 0.0-0 | 0.0-0 | 0 | 0-0 | 0-0 | 0 | 0 | 0 |
| 10 | Ralen Goforth | | 2 | 1 | 3 | 0.0-0 | 0.0-0 | 0 | 0-0 | 0-0 | 2 | 0 | 0 |
| 8 | Bralen Trice | | 1 | 2 | 3 | 0.0-0 | 0.0-0 | 0 | 0-0 | 0-0 | 0 | 0 | 0 |
| 3 | Mishael Powell | | 1 | 2 | 3 | 0.0-0 | 0.0-0 | 0 | 0-0 | 1-89 | 1 | 0 | 0 |
| 24 | Makell Esteen | | 1 | 2 | 3 | 0.0-0 | 0.0-0 | 0 | 0-0 | 0-0 | 0 | 0 | 0 |
| 88 | Jake Jennings | | 1 | 1 | 2 | 0.0-0 | 0.0-0 | 0 | 0-0 | 0-0 | 0 | 0 | 0 |
| 54 | Drew Fowler | | 1 | 0 | 1 | 0.0-0 | 0.0-0 | 0 | 0-0 | 0-0 | 0 | 0 | 0 |
| 13 | Kamren Fabiculanan | | 1 | 0 | 1 | 0.0-0 | 0.0-0 | 0 | 0-0 | 0-0 | 1 | 0 | 0 |
| 52 | Voi Tunuufi | | 0 | 1 | 1 | 0.0-0 | 0.0-0 | 0 | 0-0 | 0-0 | 0 | 0 | 0 |
| 0 | Jaivion Green | | 0 | 1 | 1 | 0.0-0 | 0.0-0 | 0 | 0-0 | 0-0 | 0 | 0 | 0 |
| 46 | Sekai Asoau-Afoa | | 0 | 1 | 1 | 0.0-0 | 0.0-0 | 0 | 0-0 | 0-0 | 1 | 0 | 0 |
| 99 | Faatui Tuitele | | 0 | 0 | 0 | 0.0-0 | 0.0-0 | 0 | 0-0 | 0-0 | 1 | 0 | 0 |
| | | Totals | 39 | 24 | 63 | 0.0-0 | 4.0-14 | 0 | 0-0 | 1-89 | 9 | 1 | 0 |





ARIZONA ST.

| W/A | SHI | NG | TON |
|------|-----|----|------|
| VV A | SUI | NG | I ON |

| Pos | ## | OFFENSE | Pos | ## | OFFENSE |
|--|--|--|---|--|---|
| RB | 14 | Brown, Kyson | WR | 0 | Jackson, Giles |
| QB | 16 | Bourguet, Trenton | WR | 1 | Odunze, Rome |
| WR | 2 | Badger, Elijhah | WR | 2 | Polk, Ja'Lynn |
| OL | 58 | Iheanachor, Max | TE | 37 | Westover, Jack |
| OL | 69 | Ramos, Joey | DL | 55 | Bandes, Jacob |
| WR | 7 | Stovall, Melquan | OL | 56 | Hatchett, Geirean |
| OL | 73 | Glass, Isaia | RB | 7 | Johnson, Dillon |
| OL | 74 | Na'a, Sean | OL | 71 | Kalepo, Nate |
| OL | 79 | Fautanu, Leif | OL | 72 | Brailsford, Parker |
| TE | 80 | Swinson, Messiah | OL | 73 | Rosengarten, Roger |
| WR | 9 | Omeire, Troy | QB | 9 | Penix Jr., Michael |
| | | | | | |
| Dee | щц | DEFENCE | Dee | щ | DEFENCE |
| Pos | ## | DEFENSE | Pos | ## | DEFENSE |
| DL | 0 | Mallory, Dashaun | СВ | 1 | Muhammad, Jabbar |
| DL LB | | | CB LB | 1 11 | - |
| DL | 0 | Mallory, Dashaun | СВ | 1 | Muhammad, Jabbar |
| DL LB | 0 22 | Mallory, Dashaun McCullough, Caleb | CB LB | 1 11 | Muhammad, Jabbar Tuputala, Alphonzo |
| DL LB LB | 0 22 24 | Mallory, Dashaun McCullough, Caleb Romney, Tate | CB LB S | 1 11 20 | Muhammad, Jabbar Tuputala, Alphonzo Turner, Asa |
| DL LB LB DL | 0 22 24 32 | Mallory, Dashaun McCullough, Caleb Romney, Tate Dorbah, Prince | CB LB S CB | 1 11 20 25 | Muhammad, Jabbar Tuputala, Alphonzo Turner, Asa Jackson, Elijah |
| DL LB LB DL DL | 0 22 24 32 35 | Mallory, Dashaun McCullough, Caleb Romney, Tate Dorbah, Prince Green, B.J. | CB LB S CB CB | 1 11 20 25 3 | Muhammad, Jabbar Tuputala, Alphonzo Turner, Asa Jackson, Elijah Powell, Mishael |
| DL LB LB DL DL DL DB | 0 22 24 32 35 4 | Mallory, Dashaun McCullough, Caleb Romney, Tate Dorbah, Prince Green, B.J. Ford, Demetries | CB LB S CB CB LB | 1 11 20 25 3 4 | Muhammad, Jabbar Tuputala, Alphonzo Turner, Asa Jackson, Elijah Powell, Mishael Tupuola-Fetui, Zion |
| DL LB DL DL DL DB DB | 0 22 24 32 35 4 5 | Mallory, Dashaun McCullough, Caleb Romney, Tate Dorbah, Prince Green, B.J. Ford, Demetries Edmonds, Chris | CB LB S CB CB LB LB | 1 11 20 25 3 4 5 | Muhammad, Jabbar Tuputala, Alphonzo Turner, Asa Jackson, Elijah Powell, Mishael Tupuola-Fetui, Zion Ulofoshio, Edefuan |
| DL LB LB DL DL DL DB DB DB | 0 22 24 32 35 4 5 6 | Mallory, Dashaun McCullough, Caleb Romney, Tate Dorbah, Prince Green, B.J. Ford, Demetries Edmonds, Chris Williams, Macen | CB LB S CB CB LB LB DL | 1 11 20 25 3 4 5 68 | Muhammad, Jabbar Tuputala, Alphonzo Turner, Asa Jackson, Elijah Powell, Mishael Tupuola-Fetui, Zion Ulofoshio, Edefuan Ale, Ulumoo |

Arizona St.

1-Guillory, Xavier, 1-Clark, Jordan, 10-Woods, Ed, 12-Conyers, Jalin, 13-Pierre, Bryce, 13-Cox, Josiah, 14-Taylor, Alphonso, 15-O'Neal, Elijah, 15-Conover, Jacob, 16-Carlson, Josh, 19-Abney II, Keith, 20-Fall, Adama, 20-Charles, Shawn, 21-Regan, R.J., 23-Bradley, Keontez, 25-Brooks, DeCarlos, 28-White, Tevin, 3-Smith, Clayton, 37-Longhetto, Dario, 4-Skattebo, Cam, 41-Bowers, Zach, 43-Jackson, Krew, 45-Zellers, Slater, 55-Briggs, Cade, 6-Sanders, Giovanni, 64-Bray, Ben, 66-Djonkam, James, 82-Brown, Tre, 85-Morgan, Ryan, 87-Ware, Max, 91-Matus, Michael, 92-Benjamin, Sam, 93-Monday, Tristan , 97-Lono-Wong, Blazen, 99-Fite, C.J.

Washington

0-Green, Jaivion, 10-Goforth, Ralen, 12-Dunn, Tristan, 12-Boston, Denzel, 13-Fabiculanan, Kamren, 20-Rogers, Tybo, 21-Ngata, Daniyel, 24-Esteen, Makell, 28-Adams II, Sam, 34-Hill, Antonio, 38-McCallister, Jack, 41-Holtzclaw, Lance, 42-Bruener, Carson, 45-Heims, Maurice, 46-Asoau-Afoa, Sekai, 48-Lane, Jacob, 52-Tunuufi, Voi, 54-Fowler, Drew, 55-Fautanu, Troy, 6-Newton, Richard, 66-Hatchett, Landen, 8-Nixon, Will, 83-Culp, Devin, 85-Cuevas, Josh, 86-Waiss, Griffin, 88-Moore, Quentin, 88-Jennings, Jake, 89-Green, Jaden, 94-Parker, Jayvon, 95-Gross, Grady





ARIZONA ST.

| | Í | | Drive Start | ed | | Drive Er | Consumed | | |
|------|-----|--------|-------------|--------------|--------|----------|-------------------|----------|-------|
| Team | Qtr | Spot | Time | Obtained | Spot | Time | How lost | PI - Yds | TOP |
| ASU | 1st | ASU24 | 14:57 | Kickoff | ASU39 | 12:47 | Punt | 6 - 15 | 02:10 |
| ASU | | WASH45 | 11:20 | Interception | WASH13 | 08:12 | Missed FG | 8 - 32 | 03:08 |
| ASU | | ASU20 | 06:17 | Punt | WASH40 | 01:47 | Downs | 9 - 40 | 04:30 |
| ASU | 2nd | ASU03 | 13:19 | Interception | ASU30 | 10:02 | Punt | 5 - 27 | 03:17 |
| ASU | | ASU47 | 08:50 | Fumble | WASH00 | 04:22 | *TOUCHDOWN | 8 - 53 | 04:28 |
| ASU | | ASU25 | 00:12 | Kickoff | ASU24 | 00:00 | End of half | 11 | 00:12 |
| ASU | 3rd | WASH40 | 14:17 | Fumble | WASH36 | 13:18 | Punt | 3 - 4 | 00:59 |
| ASU | | ASU42 | 10:45 | Punt | WASH25 | 03:37 | Missed FG | 12 - 33 | 07:08 |
| ASU | | ASU22 | 02:12 | Punt | WASH30 | 14:31 | Downs | 7 - 48 | 02:41 |
| ASU | 4th | ASU25 | 12:28 | Kickoff | WASH12 | 08:11 | Interception | 9 - 63 | 04:17 |
| ASU | | ASU19 | 08:05 | Kickoff | ASU09 | 06:19 | Punt | 310 | 01:46 |
| ASU | | ASU25 | 03:17 | Kickoff | ASU48 | 00:33 | Downs | 9 - 23 | 02:44 |

| Arizona St. | Q1 | Q2 | Q3 | Q4 | H1 | H2 | Total |
|------------------------|-------|-------|-------|-------|-------|-------|-------|
| Time of possession | 09:51 | 07:57 | 10:19 | 09:22 | 17:48 | 19:41 | 37:29 |
| 3rd down conversions | 2-5 | 2-3 | 0-5 | 1-4 | 4-8 | 1-9 | 5-17 |
| Average field position | ASU33 | ASU25 | ASU41 | ASU23 | ASU29 | ASU32 | ASU31 |
| 4th down conversions | 0-1 | 0-0 | 2-3 | 0-2 | 0-1 | 2-5 | 2-6 |

WASHINGTON

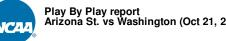
| | Drive Started Drive Ended | | | | | Con | sumed | | |
|-------------|---------------------------|--------|--------|-----------------|--------|--------|--------------|----------|--------|
| Team | Qtr | Spot | Time | Obtained | Spot | Time | How lost | PI - Yds | TOP |
| WASH | 1st | WASH15 | 12:47 | Punt | WASH23 | 11:20 | Interception | 3 - 8 | 01:27 |
| WASH | | WASH20 | 08:12 | FieldGoalMissed | WASH46 | 06:17 | Punt | 5 - 26 | 01:55 |
| WASH | | WASH40 | 01:47 | Downs | ASU07 | 13:19 | Interception | 7 - 53 | 03:28 |
| WASH | 2nd | WASH30 | 10:02 | Punt | ASU47 | 08:50 | Fumble | 5 - 23 | 01:12 |
| WASH | | WASH20 | 04:16 | Kickoff | ASU07 | 00:12 | *FIELD GOAL | 11 - 73 | 04:04 |
| WASH | 3rd | WASH28 | 14:54 | Kickoff | WASH40 | 14:17 | Fumble | 2 - 12 | 00:37 |
| WASH | | WASH10 | 13:18 | Punt | WASH19 | 10:45 | Punt | 5 - 9 | 02:33 |
| WASH | | WASH26 | 03:37 | FieldGoalMissed | WASH41 | 02:12 | Punt | 4 - 15 | 01:25 |
| WASH | 4th | WASH30 | 14:31 | Downs | ASU30 | 12:28 | *FIELD GOAL | 7 - 40 | 02:03 |
| WASH | | WASH31 | 06:19 | Punt | ASU07 | 03:17 | *FIELD GOAL | 8 - 62 | 03:02 |
| WASH | | ASU48 | 00:33 | Downs | ASU50 | 00:00 | End of half | 12 | 00:33 |
| Washingto | on | | Q1 | Q2 | Q3 | Q4 | H1 | H2 | Total |
| Time of po | ssession | | 05:09 | 07:03 | 04:41 | 05:38 | 12:12 | 10:19 | 22:31 |
| 3rd down c | onversions | 3 | 1-3 | 1-3 | 0-2 | 1-3 | 2-6 | 1-5 | 3-11 |
| Average fie | eld positior | ı | WASH25 | WASH25 | WASH21 | WASH38 | WASH25 | WASH30 | WASH27 |
| 4th down c | onversions | 3 | 0-0 | 0-0 | 0-0 | 0-0 | 0-0 | 0-0 | 0-0 |





| | | | Drive S | tarted | 1 | Drive E | nded | Consumed | | |
|------|-----|--------|---------|-----------------|--------|---------|--------------|----------|-------|--|
| Team | Qtr | Spot | Time | Obtained | Spot | Time | How lost | PI - Yds | TOP | |
| ASU | 1st | ASU24 | 14:57 | Kickoff | ASU39 | 12:47 | Punt | 6 - 15 | 02:10 | |
| WASH | | WASH15 | 12:47 | Punt | WASH23 | 11:20 | Interception | 3 - 8 | 01:27 | |
| ASU | | WASH45 | 11:20 | Interception | WASH13 | 08:12 | Missed FG | 8 - 32 | 03:08 | |
| WASH | | WASH20 | 08:12 | FieldGoalMissed | WASH46 | 06:17 | Punt | 5 - 26 | 01:55 | |
| ASU | | ASU20 | 06:17 | Punt | WASH40 | 01:47 | Downs | 9 - 40 | 04:30 | |
| WASH | | WASH40 | 01:47 | Downs | ASU07 | 13:19 | Interception | 7 - 53 | 03:28 | |
| ASU | 2nd | ASU03 | 13:19 | Interception | ASU30 | 10:02 | Punt | 5 - 27 | 03:17 | |
| WASH | | WASH30 | 10:02 | Punt | ASU47 | 08:50 | Fumble | 5 - 23 | 01:12 | |
| ASU | | ASU47 | 08:50 | Fumble | WASH00 | 04:22 | *TOUCHDOWN | 8 - 53 | 04:28 | |
| WASH | | WASH20 | 04:16 | Kickoff | ASU07 | 00:12 | *FIELD GOAL | 11 - 73 | 04:04 | |
| ASU | | ASU25 | 00:12 | Kickoff | ASU24 | 00:00 | End of half | 11 | 00:12 | |
| WASH | 3rd | WASH28 | 14:54 | Kickoff | WASH40 | 14:17 | Fumble | 2 - 12 | 00:37 | |
| ASU | | WASH40 | 14:17 | Fumble | WASH36 | 13:18 | Punt | 3 - 4 | 00:59 | |
| WASH | | WASH10 | 13:18 | Punt | WASH19 | 10:45 | Punt | 5 - 9 | 02:33 | |
| ASU | | ASU42 | 10:45 | Punt | WASH25 | 03:37 | Missed FG | 12 - 33 | 07:08 | |
| WASH | | WASH26 | 03:37 | FieldGoalMissed | WASH41 | 02:12 | Punt | 4 - 15 | 01:25 | |
| ASU | | ASU22 | 02:12 | Punt | WASH30 | 14:31 | Downs | 7 - 48 | 02:41 | |
| WASH | 4th | WASH30 | 14:31 | Downs | ASU30 | 12:28 | *FIELD GOAL | 7 - 40 | 02:03 | |
| ASU | | ASU25 | 12:28 | Kickoff | WASH12 | 08:11 | Interception | 9 - 63 | 04:17 | |
| ASU | | ASU19 | 08:05 | Kickoff | ASU09 | 06:19 | Punt | 310 | 01:46 | |
| WASH | | WASH31 | 06:19 | Punt | ASU07 | 03:17 | *FIELD GOAL | 8 - 62 | 03:02 | |
| ASU | | ASU25 | 03:17 | Kickoff | ASU48 | 00:33 | Downs | 9 - 23 | 02:44 | |
| WASH | | ASU48 | 00:33 | Downs | ASU50 | 00:00 | End of half | 12 | 00:33 | |





R1

R₂

P3

P1

P4

R5

X6

P2

Arizona St. vs Washington (Oct 21, 2023) **1st Quarter** Washington wins toss and defers; ASU will receive; UW will defend East end-zone. (15:00) #95 G.Gross kickoff 45 yards to the ASU20 #91 M.Matus return 4 yards to the ASU24 (#54 D.Fowler). Arizona St. drive starts at 14:57 1-10 ASU24 (14:56) Shotgun #16 T.Bourguet pass complete short left to #9 T.Omeire for 9 yards to the ASU33 (#25 E.Jackson; #20 A.Turner). (14:30) No Huddle-Shotgun #16 T.Bourguet pass incomplete short middle to #2 E.Badger. ASU33 2-1 3-1 ASU33 (14:25) No Huddle #14 K.Brown rush middle for 4 yards gain to the ASU37 (#5 E.Ulofoshio; #8 B.Trice), 1ST DOWN. 1-10 ASU37 (13:45) No Huddle-Shotgun #16 T.Bourguet rush right for 2 yards gain to the ASU39 (#11 A.Tuputala), out of bounds. ASU39 (13:09) No Huddle-Shotgun #16 T.Bourguet pass incomplete deep left to #9 T.Omeire. 2-8 3-8 ASU39 (13:03) No Huddle-Shotgun #16 T.Bourguet pass incomplete short middle to #1 X.Guillory broken up by #46 S.Asoau-Afoa. 4-8 ASU39 (12:56) #37 D.Longhetto punt 49 yards to the WASH12 #0 G.Jackson return 3 yards to the WASH15 (#92 S.Benjamin), out of bounds. 6 plays, 15 yards, 02:10 Washington drive starts at 12:47 1-10 WASH15 (12:46) Shotgun #9 M.Penix Jr. pass complete short right to #37 J.Westover for 9 yards to the WASH24 (#6 M.Williams), out of bounds. 2-1 WASH24 (12:11) #7 D.Johnson rush middle for 1 yard loss to the WASH23 (#22 C.McCullough) 3-2 WASH23 (11:25) Shotgun #9 M.Penix Jr. pass intercepted by #9 R.Torrence at WASH45, End Of Play. 3 plays, 8 yards, 01:27 Arizona St. drive starts at 11:20 1-10 WASH45 (11:19) Shotgun #16 T.Bourguet pass complete short left to #2 E.Badger for 5 yards loss to the WASH50 (#25 E.Jackson). 2-15 ASU50 (10:42) Shotgun #16 T.Bourguet pass complete short right to #2 E.Badger for 11 yards to the WASH39 (#1 J.Muhammad), out of bounds. 3-4 WASH39 (10:01) No Huddle-Shotgun #4 C.Skattebo rush middle for 11 yards gain to the WASH28 (#5 E.Ulofoshio), 1ST DOWN, PENALTY WASH Offside declined. #58 M.Iheanachor injured on the play. 1-10 WASH28 (09:53) Shotgun #16 T.Bourguet pass complete short right to #13 B.Pierre for 13 yards to the WASH15, End Of Play, 1ST DOWN 1-10 WASH15 (09:09) No Huddle-Shotgun #16 T.Bourguet pass incomplete short left to #9 T.Omeire. (09:04) No Huddle #2 E.Badger rush left for 7 yards gain to the WASH08 (#42 C.Bruener), out of bounds. 2-10 WASH15 (08:24) Shotgun #16 T.Bourguet pass incomplete short right to #12 J.Convers broken up by #3 M.Powell. 3-3 WASH08 WASH08 PENALTY ASU Delay Of Game 5 yards from WASH08 to WASH13. NO PLAY. 4-3 WASH13 (08:18) #37 D.Longhetto field goal attempt from 31 yards NO GOOD (H: #16 J.Carlson, LS: #45 S.Zellers), clock 08:12. 4-8 8 plays, 32 yards, 03:08 Washington drive starts at 08:12 1-10 WASH20 (08:11) Shotgun #7 D.Johnson rush left for 2 yards gain to the WASH22 (#96 A.Cooper). #96 A.Cooper injured on the play. WASH22 (07:44) Shotgun #9 M.Penix Jr. pass complete short left to #1 R.Odunze for 21 yards to the WASH43 (#4 D.Ford), out of 2-8 bounds, 1ST DOWN, PENALTY ASU Holding declined. (07:22) Shotgun #9 M.Penix Jr. pass incomplete deep right to #2 J.Polk. 1-10 WASH43 2-10 WASH43 (07:17) Shotgun #9 M.Penix Jr. rush left for 6 yards gain to the WASH49, out of bounds at WASH49 PENALTY WASH Holding (#73 R.Rosengarten) 10 yards from WASH43 to WASH33. NO PLAY. 2-20 WASH33 (06:51) Shotgun #9 M.Penix Jr. rush middle for 0 yards to the WASH33 fumbled by #9 M.Penix Jr. at WASH33, out of bounds at WASH33. 3-20 WASH33 (06:29) Shotgun #9 M.Penix Jr. pass complete short right to #2 J.Polk for 13 yards to the WASH46, out of bounds at WASH46. WASH46 (06:23) #38 J.McCallister punt 34 yards to the ASU20 fair catch by #7 M.Stovall at ASU20. 4-7 5 plays, 26 yards, 01:55 Arizona St. drive starts at 06:17 1-10 ASU20 (06:17) Shotgun #4 C.Skattebo rush middle for 3 yards gain to the ASU23 (#25 E.Jackson). 2-7 ASU23 (05:41) Shotgun #16 T.Bourguet pass complete short left to #2 E.Badger for 7 yards to the ASU30 (#25 E.Jackson), 1ST DOWN. 1-10 ASU30 (05:04) Shotgun #16 T.Bourguet pass incomplete deep right to #9 T.Omeire. (04:59) #25 D.Brooks rush left for 16 yards gain to the ASU46 (#7 D.Hampton), 1ST DOWN. 2-10 ASU30 1-10 ASU46 (04:17) Shotgun #16 T.Bourguet pass complete short left to #7 M.Stovall for 2 yards to the ASU48 (#42 C.Bruener). (03:46) Shotgun #16 T.Bourguet pass incomplete short middle to #7 M.Stovall PENALTY WASH Pass Interference (#10 2-8 ASU48 R.Goforth) 6 yards from ASU48 to WASH46, 1ST DOWN. NO PLAY. 1-10 WASH46 (03:41) #25 D.Brooks rush middle for 6 yards gain to the WASH40 (#52 V.Tunuufi; #20 A.Turner). WASH40 2-4 (03:07) Shotgun #16 T.Bourguet pass complete short right to #1 X.Guillory for 3 yards loss to the WASH43 (#4 Z.Tupuola-Fetui). 3-7 (02:30) Shotgun #16 T.Bourguet pass complete short right to #1 X.Guillory for 3 yards to the WASH40, End Of Play. WASH43 4-4 WASH40 (01:50) Shotgun #16 T.Bourguet pass incomplete short middle to #2 E.Badger broken up by #13 K.Fabiculanan. 9 plays, 40 yards, 04:30 Washington drive starts at 01:47 1-10 WASH40 (01:46) Shotgun #7 D.Johnson rush middle for 2 yards loss to the WASH38 (#0 D.Mallory). 2-12 WASH38 (01:03) Shotgun #9 M.Penix Jr. pass complete short left to #8 W.Nixon for 1 yard to the WASH39 (#14 A.Taylor), out of bounds. 3-11 WASH39 (00:27) Shotgun #9 M.Penix Jr. pass complete short left to #1 R.Odunze for 19 yards to the ASU42 (#9 R.Torrence), 1ST DOWN.

| | | Time | | 1st D | owns | | Conve | ersions | | | | |
|-------------|-------|-------|---|-------|------|---|-------|---------|---------|-----------|-----------|--|
| Summary | Score | Poss | R | Р | Х | Т | 3rd | 4td | Rushing | Passing | Penalties | |
| Arizona St. | 0 | 09:51 | 3 | 2 | 1 | 6 | 2-5 | 0-1 | 7-49 | 8-15-0-37 | 1-5 | |

POWERED BY genius sports

| Play By Play report Arizona St. vs Washington (Oct 21, 2023) Date: Oct 2 Site: Seattle, Was Stadium: Husky S Attendance | | | | | | | | | | | | | |
|--|---|-------|---|---|---|---|-----|-----|----|----------|------|--|--|
| Washington | 0 | 05:09 | 0 | 2 | 0 | 2 | 1-3 | 0-0 | 41 | 5-7-1-63 | 2-16 | | |





Rushing

DeCarlos Brooks

Cam Skattebo

Elijhah Badger

Kyson Brown

Trenton Bourguet

Passing

Receiving

Elijhah Badger

Xavier Guillory

Bryce Pierre

Troy Omeire

Dario Longhetto

Punt Returns

Kick Returns

Michael Matus

Alphonso Taylor

Anthonie Cooper

Caleb McCullough

Dashaun Mallory

Qtr Time Scoring Play

Tackles

Punting

No.

2

2

1

1

C-A-I

8-15-0

TAR

5

3

1

4

No.

1

No.

No.

1

UA-A

1-0

1-0

1-0

1-0

Gain

22

14

7

4

No.

3

2

1

1

Yds

49

Loss

0

0

0

0

Yards

13

0

13

9

Avg

49.0

Yards

Yards

4

Total

1

1

1

1

Yds

37

Net

22

14

7

TD

0

0

0

Lg

16

11

7

Avg

11.0

7.0

7.0

| FIRST QUARTER | ASU | WASH |
|----------------------------|-----------|-----------|
| Score | 0 | 0 |
| FIRST DOWNS | 6 | 2 |
| RUSHES-YARDS (NET) | 7-49 | 41 |
| PASSING YDS (NET) | 37 | 63 |
| Passes Cmp-Att-Int | 8-15-0 | 5-7-1 |
| TOTAL OFFENSE PLAYS-YARDS | 22-86 | 11-62 |
| Fumble Returns-Yards | 0-0 | 0-0 |
| Punt Returns-Yards | 0-0 | 1-3 |
| Kickoff Returns-Yards | 1-4 | 0-0 |
| Interception Returns-Yards | 1-0 | 0-0 |
| Punts (Number-Avg) | 1-49.0 | 1-34.0 |
| Fumbles-Lost | 0-0 | 1-0 |
| Penalties-Yards | 1-5 | 2-16 |
| Possession Time | 09:51 | 05:09 |
| Third-Down Conversions | 2 of 5 | 1 of 3 |
| Fourth-Down Conversions | 0 of 1 | 0 of 0 |
| Red-Zone Scores-Chances | 0-1 | 0-1 |
| ARIZONA ST. | WASHINGTO | DN |

| | ٧١ | ASHIN | GION | | | | |
|-------------------|-----|-------|------|-----|----|----|------|
| Rushing | No. | Gain | Loss | Net | TD | Lg | Avg |
| Michael Penix Jr. | 1 | 0 | 0 | 0 | 0 | 0 | 0.0 |
| Dillon Johnson | 3 | 2 | 3 | -1 | 0 | 2 | -0.3 |

| | 4 0 | 4 | 4.0 |
|---|------|------|------|
| Т |) Lo | ong | Sack |
| 0 | 1 | 3 | 0 |
| S | YAC | TD | Long |
| | 9 | 0 | 11 |
| | 0 | 0 | 3 |
| | 0 | 0 | 13 |
| | 3 | 0 | 9 |
| | Long | In20 | тв |
| | 49 | 1 | 0 |
| | TD | L | .ong |
| | | | |
| | TD | L | .ong |
| | 0 | | 4 |
| | Sack | s | TFL |
| | 0.0 | | 0.0 |
| | 0.0 | | 0.0 |
| | 0.0 | | 1.0 |
| | 0.0 | | 1.0 |
| | | | |

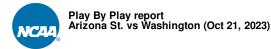




| | | On d Outerter | |
|-------------|-------------------------|---|-----------|
| 1-10 | ASU42 | 2nd Quarter (14:59) Shotgun #9 M.Penix Jr. pass complete short middle to #37 J.Westover for 21 yards to the ASU21 (#7 S.Simmons), 1ST DOWN. | P3 |
| 1-10 | ASU21 | (14:36) No Huddle-Shotgun #9 M.Penix Jr. pass complete short left to #0 G.Jackson for 3 yards to the ASU18 (#22 | |
| 2-7 | ASU18 | C.McCullough). (14:00) Shotgun #9 M.Penix Jr. pass complete short right to #2 J.Polk for 11 yards to the ASU07 (#4 D.Ford), out of | P4 |
| 1-G | ASU07 | bounds, 1ST DOWN. (13:25) Shotgun #9 M.Penix Jr. pass intercepted by #7 S.Simmons at ASU03 broken up by #22 C.McCullough, End Of | |
| | | Play. 7 plays, 53 yards, 03:28 | |
| | | ve starts at 13:19 | |
| 2-8 | ASU03 ASU05 ASU22 | (13:18) #25 D.Brooks rush middle for 2 yards gain to the ASU05 (#4 Z.Tupuola-Fetui). (12:52) No Huddle-Shotgun #16 T.Bourguet rush middle for 17 yards gain to the ASU22 (#5 E.Ulofoshio), 1ST DOWN. (12:09) #16 T.Bourguet pass complete short right to #1 X.Guillory for 4 yards to the ASU26 (#0 J.Green; #7 D.Hampton), out of bounds. | R7 |
| 2-6 | ASU26 | (11:35) Shotgun #16 T.Bourguet pass complete short right to #4 C.Skattebo for 4 yards to the ASU30, End Of Play. (10:47) Timeout by ASU. | |
| | ASU30 ASU30 | (10:47) #1 X.Guillory rush left for 0 yards to the ASU30 (#1 J.Muhammad). (10:02) #4 C.Skattebo punt 40 yards to the WASH30. 5 plays, 27 yards, 03:17 | |
| Wasł | hington dr | ive starts at 10:02 | |
| | WASH30 WASH37 | (10:00) Shotgun #9 M.Penix Jr. pass complete short right to #2 J.Polk for 7 yards to the WASH37 (#19 K.Abney II). (09:34) No Huddle-Shotgun #9 M.Penix Jr. pass incomplete short middle to #0 G.Jackson broken up by #0 D.Mallory. Shotgun #9 M.Penix Jr. pass complete short left to #2 J.Polk for 2 yards to the WASH39 (#1 J.Clark) PENALTY ASU Targeting (#3 C.Smith) 15 yards from WASH39 to ASU46, 1ST DOWN. The previous play is under review. The ruling on the field has been overturned. Targeting was confirmed (OVERTURNED PLAY: (09:29) Shotgun #9 M.Penix Jr. pass complete short left to #2 J.Polk for 2 yards to the WASH39 (#1 J.Clark) PENALTY ASU Roughing The Passer (#3 C.Smith) 15 yards from WASH39 to ASU46, 1ST DOWN). | X5 |
| | ASU46 ASU46 | (09:02) Shotgun #9 M.Penix Jr. pass incomplete deep right to #2 J.Polk broken up by #7 S.Simmons. (08:55) Shotgun #9 M.Penix Jr. rush middle for 1 yard loss to the ASU47 fumbled by #9 M.Penix Jr. at ASU49 recovered by ASU #7 S.Simmons at ASU47, End Of Play. | |
| Arizo | na St. driv | 5 plays, 23 yards, 01:12 ve starts at 08:50 | |
| | ASU47 | (08:49) Shotgun #16 T.Bourguet pass incomplete short right. | |
| 2-10 | ASU47 | (08:43) Shotgun #16 T.Bourguet pass complete short left to #25 D.Brooks for 6 yards to the WASH47 (#3 M.Powell). (07:57) No Huddle-Shotgun #16 T.Bourguet pass complete short middle to #7 M.Stovall for 13 yards to the WASH34 (#7 D.Hampton), 1ST DOWN. | P8 |
| 1-10 | WASH34 | (07:09) #16 T.Bourguet pass complete short left to #4 C.Skattebo for 14 yards to the WASH20 (#20 A.Turner), 1ST DOWN. | P9 |
| 1-10 2-4 | | (06:20) No Huddle-Shotgun #4 C.Skattebo rush left for 6 yards gain to the WASH14 (#55 J.Bandes). (05:40) #4 C.Skattebo rush left for 1 yard loss to the WASH15 (#11 A.Tuputala) PENALTY WASH Offside (#46 S.Asoau- Afoa) 5 yards from WASH14 to WASH09, 1ST DOWN. NO PLAY. | X10 |
| 1-G | | (05:21) Shotgun #25 D.Brooks rush middle for 7 yards gain to the WASH02 (#55 J.Bandes). | |
| 2-G | | (05:02) No Huddle #16 T.Bourguet rush middle for 1 yard gain to the WASH01 (#55 J.Bandes). | |
| 3-G | WASH01 | (04:26) #4 C.Skattebo rush middle for 1 yard gain to the WASH00 TOUCHDOWN, clock 04:22. PENALTY ASU Delay Of Game 5 yards from WASH03 to WASH08. NO PLAY. | |
| | WASH03 | #37 D.Longhetto kick attempt good (H: #16 J.Carlson, LS: #45 S.Zellers). | |
| | 11/10/100 | Arizona St. 7, Washington 0. | |
| | | 8 plays, 53 yards, 04:28 | |
| Week | sinaton di | (04:22) #37 D.Longhetto kickoff 65 yards to the WASH00 #21 D.Ngata return 20 yards to the WASH20 (#14 A.Taylor). ive starts at 04:16 | |
| | • | (04:15) Shotgun #7 D.Johnson rush left for 13 yards gain to the WASH33 (#22 C.McCullough; #5 C.Edmonds), 1ST DOWN. | R6 |
| | WASH33 WASH33 | | |
| 3-5 | WASH38 | (02:37) Timeout by ASU. (02:36) Shotgun #9 M.Penix Jr. pass complete short middle to #83 D.Culp for 6 yards to the WASH44 (#91 M.Matus), 1ST | P7 |
| 1-10 | WASH44 | DOWN. (02:14) No Huddle-Shotgun #9 M.Penix Jr. pass complete short left to #1 R.Odunze for 12 yards to the ASU44 (#22 C.McCullough), 1ST DOWN. | P8 |
| 1-10 | ASU44 ASU31 | (01:35) No Huddle-Shotgun #8 W.Nixon rush left for 13 yards gain to the ASU31 (#22 C.McCullough), 1ST DOWN. (01:16) Shotgun #9 M.Penix Jr. pass complete short right to #8 W.Nixon for 9 yards to the ASU22 (#1 J.Clark), out of bounds PENALTY ASU UNR: Unnecessary Roughness (#1 J.Clark) 11 yard from ASU22 to ASU11, 1ST DOWN. | R9 X10 |
| 1-10 2-6 | ASU11 ASU07 | (01:10) Shotgun #9 M.Penix Jr. pass complete short right to #37 J.Westover for 4 yards to the ASU07 (#9 R.Torrence). (00:28) Shotgun #9 M.Penix Jr. pass incomplete short right to #37 J.Westover. (00:25) Timeout by UW . | |
| 3-6 | ASU07 | (00:24) Shotgun #9 M.Penix Jr. pass incomplete short left. (00:17) Timeout by ASU. | |
| 4-6 | ASU07 | (00:16) #95 G.Gross field goal attempt from 24 yards GOOD (H: #38 J.McCallister, LS: #89 J.Green), clock 00:12. | , |
| | | Arizona St. 7, Washington 3. | |
| | _ | <i>11 plays, 73 yards, 04:04</i> #95 G.Gross kickoff 65 yards to the ASU00 fair catch by #2 E.Badger at ASU00. | |

#95 G.Gross kickoff 65 yards to the ASU00 fair catch by #2 E.Badger at ASU00. Arizona St. drive starts at 00:12

1-10 ASU25 Kneel down by #16 T.Bourguet at ASU24 for loss of 1 yard.



1 plays, -1 yards, 00:12

| | | Time | | 1st D | owns | | Conve | ersions | | | |
|-------------|-------|-------|---|-------|------|---|-------|---------|---------|------------|-----------|
| Summary | Score | Poss | R | Р | Х | Т | 3rd | 4td | Rushing | Passing | Penalties |
| Arizona St. | 7 | 07:57 | 1 | 2 | 1 | 4 | 2-3 | 0-0 | 8-33 | 5-6-0-41 | 3-31 |
| Washington | 3 | 07:03 | 2 | 4 | 2 | 8 | 1-3 | 0-0 | 4-25 | 10-15-1-80 | 1-5 |





| SECOND QUARTER | | | | | | | | | | ASU | | | | WAS | Н | |
|------------------------|---------|--------|-------------|---------|--------|---------|------------|-----|-------------------|--------|------|-------|-----|--------|------|------|
| Score | | | | | | | | | | 7 | | | | 3 | | |
| FIRST DOWNS | | | | | | | | | | 4 | | | | 8 | | |
| RUSHES-YARDS (NE | T) | | | | | | | | | 8-33 | | | | 4-25 | ; | |
| PASSING YDS (NET) | | | | | | | | | | 41 | | | | 80 | | |
| Passes Cmp-Att-Int | | | | | | | | | | 5-6-0 | | | | 10-15 | -1 | |
| TOTAL OFFENSE PL | AYS-YAF | RDS | | | | | | | | 14-74 | | | | 19-10 | 5 | |
| Fumble Returns-Yards | | | | | | | | | | 0-0 | | | | 0-0 | | |
| Punt Returns-Yards | | | | | | | | | | 0-0 | | | | 0-0 | | |
| Kickoff Returns-Yards | | | | | | | | | | 0-0 | | | | 1-20 |) | |
| Interception Returns-Y | ards | | | | | | | | | 1-0 | | | | 0-0 | | |
| Punts (Number-Avg) | | | | | | | | | | 1-40.0 | | | | 0-0.0 |) | |
| Fumbles-Lost | | | | | | | | | | 0-0 | | | | 1-1 | | |
| Penalties-Yards | | | | | | | | | | 3-31 | | | | 1-5 | | |
| Possession Time | | | | | | | | | | 07:57 | | | | 07:03 | 3 | |
| Third-Down Conversion | าร | | | | | | | | | 2 of 3 | | | | 1 of 3 | 3 | |
| Fourth-Down Conversion | ons | | | | | | | | | 0 of 0 | | | | 0 of (| 0 | |
| Red-Zone Scores-Char | nces | | | | | | | | | 1-1 | | | | 1-1 | | |
| | AF | RIZON | NA ST. | | | | | | | W | ASHI | NGTON | | | | |
| Rushing | No. | Gain | Loss | Net | TD | Lg | Avg | | Rushing | No. | Gain | Loss | Net | TD | Lg | Avg |
| Trenton Bourguet | 2 | 18 | 0 | 18 | 0 | 17 | 9.0 | | Dillon Johnson | 2 | 13 | 0 | 13 | 0 | 13 | 6.5 |
| DeCarlos Brooks | 2 | 9 | 0 | 9 | 0 | 7 | 4.5 | | Will Nixon | 1 | 13 | 0 | 13 | 0 | 13 | 13.0 |
| Cam Skattebo | 2 | 7 | 0 | 7 | 1 | 6 | 3.5 | | Michael Penix Jr. | 1 | 0 | 1 | -1 | 0 | 0 | -1.0 |
| Xavier Guillory | 1 | 0 | 0 | 0 | 0 | 0 | 0.0 | | | | | | | | | |
| Passing | C-A-I | Y | ′ds T | D | Lon | g | Sack | | Passing | C-/ | A-I | Yds | TD | Lor | ng | Sack |
| Trenton Bourguet | 5-6-0 | | 41 | 0 | 14 | | 0 | | Michael Penix Jr. | 10-1 | 5-1 | 80 | 0 | 21 | | 0 |
| Receiving | TAR | No. | Yards | YA | C | TD | Long | | Receiving | TAR | No. | Yards | Y | AC | TD | Long |
| Cam Skattebo | 2 | 2 | 18 | 2 | 0 | 0 | 14 | | Ja'Lynn Polk | 5 | 4 | 25 | ę | 9 | 0 | 11 |
| Melquan Stovall | 1 | 1 | 13 | 7 | 7 | 0 | 13 | | Jack Westover | 3 | 2 | 25 | 1 | 0 | 0 | 21 |
| DeCarlos Brooks | 1 | 1 | 6 | 1 | | 0 | 6 | | Rome Odunze | 1 | 1 | 12 | 6 | 6 | 0 | 12 |
| Xavier Guillory | 1 | 1 | 4 | e | 6 | 0 | 4 | | Will Nixon | 1 | 1 | 9 | ę | 9 | 0 | 9 |
| Punting | No. | Yds | Avg | Lor | ng | In20 | тв | | Punting | No. | Yds | Avg | Loi | ng | In20 | ТВ |
| Cam Skattebo | 1 | 40 | 40.0 | 40 |) | 0 | 0 | | | | | | | | | |
| Punt Returns | No. | | Yards | - | TD | L | .ong | | Punt Returns | No. | | Yards | | TD | L | .ong |
| Kick Returns | No. | | Yards | - | TD | L | .ong | | Kick Returns | No. | | Yards | | TD | L | .ong |
| | | | | | | | | | Daniyel Ngata | 1 | | 20 | | 0 | | 20 |
| Tackles | UA-A | ۱. | Total | : | Sacks | 5 | TFL | | Tackles | UA | -A | Total | : | Sacks | | TFL |
| Caleb McCullough | 5-1 | | 6 | | 0.0 | | 0.0 | | Jacob Bandes | 3- | 0 | 3 | | 0.0 | | 0.0 |
| Jordan Clark | 2-0 | | 2 | | 0.0 | | 0.0 | | Dominique Hampton | 1- | 1 | 2 | | 0.0 | | 0.0 |
| Alphonso Taylor | 1-0 | | 1 | | 0.0 | | 0.0 | | Asa Turner | 1- | 0 | 1 | | 0.0 | | 0.0 |
| Chris Edmonds | 0-1 | | 1 | | 0.0 | | 0.0 | | Edefuan Ulofoshio | 1- | 0 | 1 | | 0.0 | | 0.0 |
| Qtr Time Scoring F | Play | | | | | | | | | | | | | | | V-H |
| 2nd 04:22 ASU - #4 | | o 1 yd | I rush (#37 | 7 D.Lor | nghett | o kick) | , 8-53, 04 | :28 | | | | | | | | 7-0 |
| 2nd 00:12 WASH - # | | • | , | | - | , | , - | | | | | | | | | 7-3 |





3rd Quarter

(15:00) #37 D.Longhetto kickoff 59 yards to the WASH06 #21 D.Ngata return 22 yards to the WASH28 (#66 J.Djonkam). Washington drive starts at 14:54

- 1-10 WASH28 (14:53) Shotgun #9 M.Penix Jr. pass complete short right to #7 D.Johnson for 5 yards to the WASH33 (#9 R.Torrence), out of bounds.
- 2-5 WASH33 (14:25) Shotgun #9 M.Penix Jr. pass complete short middle to #2 J.Polk for 7 yards to the WASH40 fumbled by #2 J.Polk at WASH41 forced by #10 E.Woods recovered by ASU #99 C.Fite at WASH40, End Of Play. 2 plays, 12 yards, 00:37

Arizona St. drive starts at 14:17

- 1-10 WASH40 (14:16) Shotgun #4 C.Skattebo rush middle for 4 yards gain to the WASH36 (#8 B.Trice; #7 D.Hampton).
- 2-6 WASH36 (13:39) Shotgun #16 T.Bourguet pass incomplete short left to #9 T.Omeire broken up by #25 E.Jackson.
- 3-6 WASH36 (13:34) Shotgun #16 T.Bourguet pass incomplete short left to #2 E.Badger.
- 4-6 WASH36 (13:28) #4 C.Skattebo punt 29 yards to the WASH07 #7 D.Hampton return 3 yards to the WASH10 (#1 X.Guillory; #2 E.Badger).

Washington drive starts at 13:18

3 plays, 4 yards, 00:59

- 1-10 WASH10 (13:17) Shotgun #9 M.Penix Jr. pass complete short right to #0 G.Jackson for 7 yards to the WASH17 (#10 E.Woods), out of bounds.
- 2-3 WASH17 (12:39) No Huddle-Shotgun #7 D.Johnson rush middle for 3 yards gain to the WASH20 (#14 A.Taylor), 1ST DOWN. R11 #6 M.Williams injured on the play.
- 1-10 WASH20 (12:14) Shotgun #9 M.Penix Jr. pass complete short left to #7 D.Johnson for 4 yards to the WASH24 (#1 J.Clark).
- 2-6 WASH24 (11:38) Shotgun #7 D.Johnson rush middle for 5 yards loss to the WASH19 (#10 E.Woods).
- 3-11 WASH19 (10:56) Shotgun #9 M.Penix Jr. pass incomplete short left.
- 4-11 WASH19 (10:51) #38 J.McCallister punt 39 yards to the ASU42 fair catch by #7 M.Stovall at ASU42.
 - 5 plays, 9 yards, 02:33

Arizona St. drive starts at 10:45

- 1-10 ASU42 Shotgun #25 D.Brooks rush right for 4 yards gain to the ASU46 (#4 Z.Tupuola-Fetui).
- 2-6 ASU46 (09:58) #4 C.Skattebo rush middle for 4 yards gain to the ASU50 (#5 E.Ulofoshio; #11 A.Tuputala).
- 3-2 ASU50 (09:17) #4 C.Skattebo rush middle for 1 yard gain to the WASH49 (#3 M.Powell; #88 J.Jennings).
- 4-1 WASH49 (08:47) No Huddle #4 C.Skattebo rush middle for 2 yards gain to the WASH47 (#88 J.Jennings), 1ST DOWN. R11
- 1-10 WASH47 (08:07) Shotgun #25 D.Brooks rush middle for 4 yards gain to the WASH43 (#20 A.Turner; #10 R.Goforth).
- 2-6 WASH43 (07:28) No Huddle #25 D.Brooks rush right for 4 yards gain to the WASH39 (#10 R.Goforth).
- 3-2 WASH39 (06:45) No Huddle #2 E.Badger rush right for 1 yard loss to the WASH40 (#1 J.Muhammad).
- 4-3 WASH40 (05:54) No Huddle #4 C.Skattebo rush middle for 8 yards gain to the WASH32 (#20 A.Turner), 1ST DOWN. R12 1-10 WASH32 (05:11) No Huddle-Shotgun #16 T.Bourguet pass complete short right to #2 E.Badger for 1 yard to the WASH31 (#1
- J.Muhammad). 2-9 WASH31 (04:30) No Huddle-Shotgun #16 T.Bourguet pass complete short middle to #13 B.Pierre for 6 yards to the WASH25 (#7 D.Hampton).
- 3-3 WASH25 (03:48) #16 T.Bourguet pass incomplete deep right to #1 X.Guillory.
- 4-3 WASH25 (03:41) #37 D.Longhetto field goal attempt from 43 yards NO GOOD blocked by #25 E.Jackson (H: #16 J.Carlson, LS: #45 S.Zellers), clock 03:37, out of bounds at WASH00.

12 plays, 33 yards, 07:08

- Washington drive starts at 03:37
- 1-10 WASH26 Shotgun #9 M.Penix Jr. pass complete short left to #2 J.Polk for 19 yards to the WASH45 (#10 E.Woods), 1ST DOWN. P12
- 1-10 WASH45 (03:05) Shotgun #7 D.Johnson rush left for 4 yards loss to the WASH41 (#24 T.Romney; #22 C.McCullough).
- 2-14 WASH41 (02:30) Shotgun #9 M.Penix Jr. pass incomplete deep middle to #1 R.Odunze.
- 3-14 WASH41 (02:22) Shotgun #9 M.Penix Jr. pass incomplete short left to #12 D.Boston.
- 4-14 WASH41 (02:17) #38 J.McCallister punt 37 yards to the ASU22 fair catch by #7 M.Stovall at ASU22.
 - 4 plays, 15 yards, 01:25

Arizona St. drive starts at 02:12

1-10 ASU22 Shotgun #16 T.Bourguet pass complete short right to #12 J.Conyers for 14 yards to the ASU36 (#13 K.Fabiculanan), 1ST P13 DOWN.

- 1-10 ASU36 (01:38) No Huddle-Shotgun #16 T.Bourguet pass complete short right to #12 J.Conyers for 15 yards to the WASH49 (#1 P14 J.Muhammad), 1ST DOWN.
- 1-10WASH49 (00:57) No Huddle-Shotgun #25 D.Brooks rush right for 12 yards gain to the WASH37 (#8 B.Trice), 1ST DOWN.R151-10WASH37 (00:10) #16 T.Bourguet pass incomplete deep left to #9 T.Omeire broken up by #25 E.Jackson.R15
- 2-10 WASH37 (00:03) No Huddle-Shotgun #16 T.Bourguet pass complete short middle to #13 B.Pierre for 2 yards to the WASH35 (#11 A.Tuputala).

| | | Time | | 1st D | owns | | Conve | ersions | | | |
|-------------|-------|-------|---|-------|------|---|-------|---------|---------|----------|-----------|
| Summary | Score | Poss | R | Р | Х | Т | 3rd | 4td | Rushing | Passing | Penalties |
| Arizona St. | 0 | 10:19 | 3 | 2 | 0 | 5 | 0-4 | 2-2 | 10-42 | 5-9-0-38 | 0-0 |
| Washington | 0 | 04:41 | 1 | 1 | 0 | 2 | 0-2 | 0-0 | 36 | 5-8-0-42 | 0-0 |





Ed Woods

Alphonso Taylor

Elijhah Badger

Caleb McCullough

Qtr Time Scoring Play

4

1

1

1

4-0

1-0

0-1

0-1

0.0

0.0

0.0

0.0

1.0

0.0

0.5

0.0

Jabbar Muhammad

Alphonzo Tuputala

Asa Turner

Bralen Trice

3

2

2

2

3-0

1-1

1-1

1-1

0.0

0.0

0.0

0.0

1.0

0.0

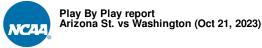
0.0

0.0

V-H

| THIRD QUARTER | | | | | | | | | | ASU | | | | WAS | SH | |
|-----------------------|----------|-------|--------|-----|-------|------|------|----------|-------------------|--------|-------|-------|-----|----------|------|------|
| Score | | | | | | | | | | 0 | | | | 0 | | |
| FIRST DOWNS | | | | | | | | | | 5 | | | | 2 | | |
| RUSHES-YARDS (NE | ET) | | | | | | | | | 10-42 | | | | 30 | 6 | |
| PASSING YDS (NET |) | | | | | | | | | 38 | | | | 42 | | |
| Passes Cmp-Att-Int | | | | | | | | | | 5-9-0 | | | | 5-8- | 0 | |
| TOTAL OFFENSE PI | LAYS-YAF | RDS | | | | | | | | 19-80 | | | | 11-3 | 36 | |
| Fumble Returns-Yards | S | | | | | | | | | 0-0 | | | | 0-0 |) | |
| Punt Returns-Yards | | | | | | | | | | 0-0 | | | | 1-3 | 3 | |
| Kickoff Returns-Yards | 6 | | | | | | | | | 0-0 | | | | 1-2 | 2 | |
| Interception Returns- | rards | | | | | | | | | 0-0 | | | | 0-0 |) | |
| Punts (Number-Avg) | | | | | | | | | | 1-29.0 | | | | 2-38 | .0 | |
| Fumbles-Lost | | | | | | | | | | 0-0 | | | | 1-1 | l | |
| Penalties-Yards | | | | | | | | | | 0-0 | | | | 0-0 |) | |
| Possession Time | | | | | | | | | | 10:19 | | | | 04:4 | 11 | |
| Third-Down Conversion | ons | | | | | | | | | 0 of 4 | | | | 0 of | 2 | |
| Fourth-Down Convers | ions | | | | | | | | | 2 of 2 | | | | 0 of | 0 | |
| Red-Zone Scores-Cha | ances | | | | | | | | | 0-0 | | | | 0-0 |) | |
| | A | RIZON | IA ST. | | | | | | | WA | ASHIN | IGTON | | | | |
| Rushing | No. | Gain | Loss | Net | TD | Lg | Avg | <u> </u> | Rushing | No. | Gain | Loss | Net | TD | Lg | Avg |
| DeCarlos Brooks | 4 | 24 | 0 | 24 | 0 | 12 | 6.0 | | Dillon Johnson | 3 | 3 | 9 | -6 | 0 | 3 | -2.0 |
| Cam Skattebo | 5 | 19 | 0 | 19 | 0 | 8 | 3.8 | | | | | | | | | |
| Elijhah Badger | 1 | 0 | 1 | -1 | 0 | 0 | -1.0 | | | | | | | | | |
| Passing | C-A-I | | | D | Lon | • | Sack | | Passing | C-A-I | | | TD | Lon | • | Sack |
| Trenton Bourguet | 5-9-0 | | | 0 | 15 | | 0 | | Michael Penix Jr. | 5-8-0 | | 42 | 0 | 19 | | 0 |
| Receiving | TAR | No. | Yards | | | TD | Long | | Receiving | TAR | No. | Yards | | AC | TD | Long |
| Jalin Conyers | 2 | 2 | 29 | 2 | - | 0 | 15 | | Ja'Lynn Polk | 2 | 2 | 26 | | 0 | 0 | 19 |
| Bryce Pierre | 2 | 2 | 8 | Ę | | 0 | 6 | | Dillon Johnson | 2 | 2 | 9 | | 7 | 0 | 5 |
| Elijhah Badger | 2 | 1 | 1 | 3 | | 0 | 1 | | Giles Jackson | 1 | 1 | 7 | | 9 | 0 | 7 |
| Troy Omeire | 2 | 0 | 0 | (|) | 0 | 0 | | Rome Odunze | 1 | 0 | 0 | (|) | 0 | 0 |
| Punting | No. | Yds | Avg | Lor | • | In20 | ТВ | _ | Punting | No. | Yds | Avg | Lo | <u> </u> | In20 | ТВ |
| Cam Skattebo | 1 | 29 | 29.0 | 29 | 9 | 1 | 0 | | Jack McCallister | 2 | 76 | 38.0 | 3 | Э | 0 | 0 |
| Punt Returns | No. | | Yards | | TD | L | .ong | | Punt Returns | No. | | Yards | | TD | L | .ong |
| | | | | | | | | | Dominique Hampton | 1 | | 3 | | 0 | | 3 |
| Kick Returns | No. | | Yards | | TD | L | .ong | | Kick Returns | No. | | Yards | | TD | L | .ong |
| | | | | | | | | | Daniyel Ngata | 1 | | 22 | | 0 | | 22 |
| Tackles | UA-A | 4 | Total | : | Sacks | 3 | TFL | | Tackles | UA-A | 4 | Total | | Sack | 5 | TFL |





4th Quarter

| | | 4th Quarter | |
|-------|----------------|--|-----|
| #13 k | K.Fabicular | (15:00) Shotgun #4 C.Skattebo rush middle for 5 yards gain to the WASH30 (#46 S.Asoau-Afoa; #7 D.Hampton). nan injured on the play. | |
| | | (14:35) Shotgun #16 T.Bourguet pass incomplete short left to #12 J.Conyers. 7 plays, 48 yards, 02:41 | |
| | | ive starts at 14:31 | |
| | | (14:30) Shotgun #9 M.Penix Jr. pass complete short right to #12 D.Boston for 7 yards to the WASH37 (#14 A.Taylor). | |
| | | (13:53) No Huddle-Shotgun #9 M.Penix Jr. pass incomplete short left to #2 J.Polk. | D10 |
| 3-3 | WASH37 | (13:49) Shotgun #9 M.Penix Jr. pass complete short left to #2 J.Polk for 21 yards to the ASU42 (#14 A.Taylor), 1ST DOWN. | P13 |
| 1-10 | ASU42 | (13:25) Shotgun #9 M.Penix Jr. pass incomplete deep right to #1 R.Odunze PENALTY ASU Pass Interference (#10 | X14 |
| 1 10 | ASU27 | E.Woods) 15 yards from ASU42 to ASU27, 1ST DOWN. NO PLAY. (13:19) No Huddle-Shotgun #9 M.Penix Jr. pass incomplete short right to #1 R.Odunze. | |
| | ASU27 ASU27 | (13:16) Shotgun #9 M.Penix Jr. pass incomplete deep right to #1 R.Odunze. | |
| | 101107 | (13:10) Timeout by ASU. | |
| | ASU27 ASU30 | (13:09) #2 J.Polk rush left for 3 yards loss to the ASU30 (#15 E.O'Neal). (12:33) #95 G.Gross field goal attempt from 47 yards GOOD (H: #38 J.McCallister, LS: #89 J.Green), clock 12:28. | |
| | | Arizona St. 7, Washington 6. | |
| | | 7 plays, 40 yards, 02:03 | |
| ۵rizo | na St. driv | (12:28) #95 G.Gross kickoff 65 yards to the ASU00, Touchback. re starts at 12:28 | |
| | ASU25 | (12:27) Shotgun #16 T.Bourguet pass complete deep middle to #2 E.Badger for 34 yards to the WASH41, End Of Play, | P16 |
| -10 | WASH41 | 1ST DOWN. (11:46) #16 T.Bourguet pass complete short middle to #13 B.Pierre for 8 yards to the WASH33 (#24 M.Esteen). | |
| 2-2 | WASH33 | (11:10) #25 D.Brooks rush middle for 3 yards gain to the WASH30 (#11 A.Tuputala), 1ST DOWN. | R17 |
| | | (10:35) #25 D.Brooks rush middle for 5 yards gain to the WASH25 (#5 E.Ulofoshio; #24 M.Esteen). | _ |
| | WASH25 | | R18 |
| | | (09:15) No Huddle-Shotgun #16 T.Bourguet pass incomplete short left to #9 T.Omeire. | |
| | WASH19 | (09:09) Shotgun #16 T.Bourguet pass incomplete short right. (09:04) No Huddle-Shotgun #16 T.Bourguet pass complete short left to #4 C.Skattebo for 7 yards to the WASH12 (#10 | |
| 5-10 | WAGING | R.Goforth), out of bounds. | |
| -3 | | (08:26) Timeout by UW. | |
| -3 | WASH12 | (08:25) Shotgun #16 T.Bourguet pass intercepted by #3 M.Powell at WASH11 #3 M.Powell return 89 yards to the ASU00 TOUCHDOWN, clock 08:11. | |
| | ASU03 | #1 R.Odunze pass attempt failed. | |
| | | Arizona St. 7, Washington 12. | |
| | | <i>9 plays, 63 yards, 04:17</i> (08:11) #95 G.Gross kickoff 58 yards to the ASU07 #2 E.Badger return 12 yards to the ASU19 (#42 C.Bruener). | |
| Arizo | na St. driv | re starts at 08:05 | |
| | ASU19 | (08:04) #16 T.Bourguet rush left for 5 yards loss to the ASU14 fumbled by #16 T.Bourguet at ASU12 recovered by ASU #25 D.Brooks at ASU14, End Of Play. | |
| 2-15 | ASU14 | (07:26) Shotgun #16 T.Bourguet pass incomplete short middle to #1 X.Guillory broken up by #99 F.Tuitele. | |
| | ASU14 | (07:21) Shotgun #16 T.Bourguet pass complete short left to #2 E.Badger for 5 yards loss to the ASU09 (#1 J.Muhammad). | |
| 1-20 | ASU09 | (06:28) #37 D.Longhetto punt 37 yards to the ASU46 #0 G.Jackson return 7 yards to the ASU39 (#32 P.Dorbah) | |
| - | | PENALTY WASH UNS: Unsportsmanlike Conduct (#0 J.Green) WASH UNR: Unnecessary Roughness (#0 J.Green) 30 yards from ASU39 to WASH31. | |
| | | 3 plays, -10 yards, 01:46 | |
| | | ive starts at 06:19 (06:18) Shotgun #9 M.Penix Jr. pass complete short left to #1 R.Odunze for 15 yards to the WASH46 (#10 E.Woods), 1ST | |
| | | DOWN. | |
| 1-10 | WASH46 | (05:41) No Huddle-Shotgun #9 M.Penix Jr. pass complete short right to #2 J.Polk for 17 yards to the ASU37 (#1 J.Clark), out of bounds. 1ST DOWN. | P16 |
| 1-10 | ASU37 | (05:18) No Huddle-Shotgun #9 M.Penix Jr. pass complete short left to #12 D.Boston for 9 yards to the ASU28 (#10 E.Woods), out of bounds. | |
| 2-1 | ASU28 | (04:42) Shotgun #9 M.Penix Jr. pass complete short middle to #1 R.Odunze for 15 yards to the ASU13 (#82 T.Brown), | P17 |
| 1-10 | ASU13 | 1ST DOWN. (04:08) No Huddle-Shotgun #9 M.Penix Jr. pass incomplete short right to #2 J.Polk broken up by #0 D.Mallory. | |
| | | ured on the play. | |
| | ASU13 | (04:05) Shotgun #9 M.Penix Jr. pass complete short right to #0 G.Jackson for 6 yards to the ASU07 (#1 J.Clark), out of bounds. | |
| 3-4 | ASU07 | (03:28) No Huddle-Shotgun #9 M.Penix Jr. pass incomplete short right to #83 D.Culp. | |
| 1-4 | ASU07 | (03:21) #95 G.Gross field goal attempt from 24 yards GOOD (H: #38 J.McCallister, LS: #89 J.Green), clock 03:17. | |
| | | Arizona St. 7, Washington 15. | |
| | | <i>8 plays, 62 yards, 03:02</i> #95 G.Gross kickoff 65 yards to the ASU00, Touchback. | |
| Arizo | na St. driv | reso d. cross rickon of yards to the Abboo, Fouchback. | |
| | ASU25 | (03:17) Shotgun #16 T.Bourguet pass complete short middle to #7 M.Stovall for 17 yards to the ASU42 (#7 D.Hampton; | P19 |
| | | #24 M.Esteen), 1ST DOWN. | |
| | | injured on the play. | |
| -10 | ASU42 | (02:49) Shotgun #15 J.Conover rush middle for 3 yards gain to the ASU45 (#52 V.Tunuufi) PENALTY ASU Holding (#73 | |
| | ASU32 | I.Glass) 10 yards from ASU42 to ASU32. NO PLAY. (02:25) Shotqun #16 T.Bourguet pass complete short left to #2 F.Badger for 2 yards to the ASU34 (#5 F.Ulofoshio). | |

(02:25) Shotgun #16 T.Bourguet pass complete short left to #2 E.Badger for 2 yards to the ASU34 (#5 E.Ulofoshio). (01:50) No Huddle-Shotgun #16 T.Bourguet pass complete short left to #12 J.Conyers for 12 yards to the ASU46 (#4 1-20 ASU32

2-18 ASU34

POWERED BY genius sports



Z.Tupuola-Fetui), out of bounds.

- (01:45) No Huddle-Shotgun #16 T.Bourguet rush middle for 7 yards gain to the WASH47, End Of Play, 1ST DOWN. ASU46 R20 3-6
- 1-10 WASH47 (01:30) No Huddle-Shotgun #16 T.Bourguet pass incomplete short right to #12 J.Convers broken up by #10 R.Goforth.
- 2-10 WASH47 (01:24) Shotgun #16 T.Bourguet pass incomplete short middle to #20 S.Charles broken up by #42 C.Bruener.
- 3-10 WASH47 (01:18) No Huddle-Shotgun #16 T.Bourguet pass complete short middle to #2 E.Badger for 5 yards to the WASH42 (#1
 - J.Muhammad; #3 M.Powell) PENALTY ASU Illegal Block in Back (#9 T.Omeire) 10 yards from WASH42 to ASU48.
- 3-15 ASU48 (00:42) Shotgun #16 T.Bourguet pass incomplete short right. 4-15 ASU48

(00:38) Shotgun #16 T.Bourguet pass incomplete short middle to #12 J.Conyers broken up by #10 R.Goforth.

9 plays, 23 yards, 02:44

Washington drive starts at 00:33

1-10 ASU48 Kneel down by #9 M.Penix Jr. at ASU50 for loss of 2 yards.

1 plays, -2 yards, 00:33

| | | Time | | 1st D | owns | | Conve | rsions | | | |
|-------------|-------|-------|---|-------|------|---|-------|--------|---------|-----------|-----------|
| Summary | Score | Poss | R | Р | Х | т | 3rd | 4td | Rushing | Passing | Penalties |
| Arizona St. | 0 | 09:22 | 3 | 2 | 0 | 5 | 1-5 | 0-3 | 6-21 | 8-17-1-80 | 3-35 |
| Washington | 12 | 05:38 | 0 | 4 | 1 | 5 | 1-3 | 0-0 | 25 | 7-12-0-90 | 2-30 |





| FOURTH QUARTER | | | | | | | | ASU | | | | WASI | 4 | |
|---|---|---------------------------|---|---|---|--|---|--|---------------------------------------|---|-----|---|------|--|
| Score | | | | | | | | 0 | | | | 12 | | |
| FIRST DOWNS | | | | | | | | 5 | | | | 5 | | |
| RUSHES-YARDS (NE | T) | | | | | | (| 6-21 | | | | 25 | | |
| PASSING YDS (NET) |) | | | | | | | 80 | | | | 90 | | |
| Passes Cmp-Att-Int | | | | | | | 8 | -17-1 | | | | 7-12-0 |) | |
| TOTAL OFFENSE PL | AYS-YAF | RDS | | | | | 23 | 3-101 | | | | 14-85 | 5 | |
| Fumble Returns-Yards | 3 | | | | | | | 0-0 | | | | 0-0 | | |
| Punt Returns-Yards | | | | | | | | 0-0 | | | | 1-7 | | |
| Kickoff Returns-Yards | | | | | | | | 1-12 | | | | 0-0 | | |
| Interception Returns-Y | 'ards | | | | | | | 0-0 | | | | 1-89 | | |
| Punts (Number-Avg) | | | | | | | 1. | -37.0 | | | | 0-0.0 | | |
| Fumbles-Lost | | | | | | | | 1-0 | | | | 0-0 | | |
| Penalties-Yards | | | | | | | | 3-35 | | | | 2-30 | | |
| Possession Time | | | | | | | 0 | 9:22 | | | | 05:38 | ; | |
| Third-Down Conversio | ns | | | | | | 1 | of 5 | | | | 1 of 3 | 3 | |
| Fourth-Down Conversi | ons | | | | | | 0 | of 3 | | | | 0 of 0 |) | |
| Red-Zone Scores-Cha | inces | | | | | | | 0-1 | | | | 1-1 | | |
| | A | | NA ST. | | | | | w | | IGTON | | | | |
| Rushing | | Gain | Loss | Net | TD Lg | a Avg | Rushing | No. | Gain | Loss | Net | TD | Lg | Avg |
| Cam Skattebo | 2 | 11 | 0 | 11 | 0 6 | | TEAM | 1 | 0 | 2 | -2 | 0 | 0 | -2.0 |
| DeCarlos Brooks | 2 | 8 | 0 | 8 | 0 5 | | Ja'Lynn Polk | 1 | 0 | 3 | -3 | 0 | 0 | -3.0 |
| Trenton Bourguet | 2 | 7 | 5 | 2 | 0 7 | 1.0 | , | | | | | | | |
| Passing | C-A- | 1 | Yds | TD | Long | Sack | Passing | C-A | -1 | Yds . | TD | Long | 3 | Sack |
| Trenton Bourguet | 8-17- | 1 | 80 | 0 | 34 | 0 | Michael Penix Jr. | 7-12 | -0 | 90 | 0 | 21 | | 0 |
| Receiving | TAR | No. | Yards | YAC | C TD | Long | Receiving | TAR | No. | Yards | YA | C . | TD | Long |
| Elijhah Badger | 4 | 4 | 36 | 4 | 0 | 34 | Ja'Lynn Polk | 4 | 2 | 38 | 1: | 2 | 0 | 21 |
| Melquan Stovall | 2 | 1 | 17 | 3 | 0 | 17 | Rome Odunze | 4 | 2 | 30 | 2 | 2 | 0 | 15 |
| Jalin Conyers | 4 | 1 | 12 | 7 | 0 | 12 | Denzel Boston | 2 | 2 | 16 | З | | 0 | 9 |
| - - | 1 | 1 | 8 | 8 | 0 | 8 | Giles Jackson | 1 | 1 | 6 | 2 | | 0 | 6 |
| Bryce Pierre | 1 | | 0 | 0 | 0 | 0 | | | | | | | | |
| Bryce Pierre Punting | No. | Yds | Avg | Long | - | - | Punting | No. | Yds | Avg | Lor | g | In20 | тв |
| Punting | - | - | | - | - | - | | - | - | - | | g | In20 | ТВ |
| Punting | No. | Yds | Avg | Long | j In20 0 | ТВ | | - | - | - | Lor | ig FD | | TB ong |
| Punting Dario Longhetto | No. | Yds | Avg 37.0 | Long 37 | j In20 0 | 0 TB 0 | Punting | No. | - | Avg | Lor | | | |
| Punting Dario Longhetto | No. | Yds | Avg 37.0 | Long 37 | j In20 0 D | 0 TB 0 | Punting Punt Returns | No. No. | - | Avg Yards | Lor | ſD | L | ong |
| Punting Dario Longhetto Punt Returns | No. 1 No. | Yds | Avg 37.0 Yards | Long 37 TI | j In20 0 D | 0 TB 0 Long | Punting Punt Returns Giles Jackson | No. No. 1 | - | Avg Yards 7 | Lor | FD 0 | L | ong 7 |
| Punting Dario Longhetto Punt Returns Kick Returns | No. 1 No. No. | Yds 37 | Avg 37.0 Yards Yards | Long 37 TE TE 0 | j In20 0 D | TB 0 Long 12 | Punting Punt Returns Giles Jackson | No. No. 1 No. | Yds | Avg Yards 7 Yards | Lor | FD 0 | L | ong 7 |
| Punting Dario Longhetto Punt Returns Kick Returns Elijhah Badger Tackles | No. 1 No. No. 1 | Yds 37 A | Avg 37.0 Yards Yards 12 | Long 37 TE 71 0 Sa | j In20 0 D | 0 TB 0 Long | Punting Punt Returns Giles Jackson Kick Returns | No. No. 1 | Yds -A | Avg Yards 7 | Lor | FD 0 FD | L | ong 7 ong |
| Punting Dario Longhetto Punt Returns Kick Returns Elijhah Badger Tackles | No. 1 No. 1 UA-4 2-0 | Yds 37 A | Avg 37.0 Yards 12 Total | Long 37 TE 0 Sa | j In20 0 D D acks 0.0 | TB 0 Long 12 TFL 0.0 | Punting Punt Returns Giles Jackson Kick Returns Tackles Edefuan Ulofoshio | No. No. 1 No. UA- 2- | Yds •A | Avg Yards 7 Yards Total 3 | Lor | rD 0 rD Sacks 0.0 | L | ong 7 ong TFL 0.0 |
| Punting Dario Longhetto Punt Returns Kick Returns Elijhah Badger Tackles Alphonso Taylor Ed Woods | No. 1 No. 1 UA- <i>I</i> 2-0 2-0 | Yds 37 A | Avg 37.0 Yards 12 Total 2 | Long 37 TE 0 Sa (| j In20 0 D D acks 0.0 0.0 | TB 0 Long 12 TFL 0.0 0.0 | Punting Punt Returns Giles Jackson Kick Returns Tackles Edefuan Ulofoshio Makell Esteen | No. No. 1 No. UA- 2- 1-2 | Yds - A 1 2 | Avg Yards 7 Yards Total | Lor | rD 0 rD Sacks | L | ong 7 ong TFL 0.0 0.0 |
| Punting Dario Longhetto Punt Returns Kick Returns Elijhah Badger Tackles Alphonso Taylor Ed Woods Jordan Clark | No. 1 No. 1 UA-A 2-0 2-0 2-0 | Yds 37 A | Avg 37.0 Yards 12 Total 2 2 2 2 | Long 37 TE 0 Sa (((((| j In20 0 D D acks 0.0 0.0 0.0 | TB 0 Long 12 TFL 0.0 0.0 0.0 0.0 | Punting Punt Returns Giles Jackson Kick Returns Tackles Edefuan Ulofoshio | No. No. 1 No. UA- 2 1-2 0-2 | Yds A 1 2 2 | Avg Yards 7 Yards Total 3 3 3 2 | Lor | FD 0 FD 0.0 0.0 0.0 0.0 | L | 7 ong TFL 0.0 0.0 0.0 |
| Punting Dario Longhetto Punt Returns Kick Returns Elijhah Badger Tackles Alphonso Taylor Ed Woods Jordan Clark Elijah O'Neal | No. 1 No. 1 UA-J 2-0 2-0 2-0 1-0 | Yds 37 A | Avg 37.0 Yards Yards 12 12 Total 2 2 | Long 37 TE 0 Sa (((((| j In20 0 D D acks 0.0 0.0 | TB 0 Long 12 TFL 0.0 0.0 | Punting Punt Returns Giles Jackson Kick Returns Tackles Edefuan Ulofoshio Makell Esteen Dominique Hampton | No. No. 1 No. UA- 2- 1-2 | Yds A 1 2 2 | Avg Yards 7 Yards Total 3 3 | Lor | FD 0 FD Sacks 0.0 0.0 | L | ong 7 ong TFL 0.0 0.0 0.0 1.0 |
| Punting Dario Longhetto Punt Returns Kick Returns Elijhah Badger Tackles Alphonso Taylor Ed Woods Jordan Clark Elijah O'Neal Qtr Time Scoring I | No. 1 No. 1 UA-A 2-0 2-0 2-0 1-0 Play | Yds 37 A | Avg 37.0 Yards 12 Total 2 2 2 2 1 | Long 37 TE 0 Sa (((((((| j In20 0 D acks 0.0 0.0 0.0 0.0 | TB 0 Long 12 TFL 0.0 0.0 0.0 0.0 | Punting Punt Returns Giles Jackson Kick Returns Tackles Edefuan Ulofoshio Makell Esteen Dominique Hampton | No. No. 1 No. UA- 2 1-2 0-2 | Yds A 1 2 2 | Avg Yards 7 Yards Total 3 3 3 2 | Lor | FD 0 FD 0.0 0.0 0.0 0.0 | L | ong 7 ong TFL 0.0 0.0 0.0 0.0 1.0 V-H |
| Punting Dario Longhetto Punt Returns Kick Returns Elijhah Badger Tackles Alphonso Taylor Ed Woods Jordan Clark Elijah O'Neal Qtr Time Scoring I 4th 12:28 WASH - # | No. 1 No. 1 UA-A 2-0 1-0 Play | Yds 37 A Ss 47 y | Avg 37.0 Yards 12 Total 2 2 2 1 yd FG, 7-4 | Long 37 TE 0 58 ((((((((((((((((((| In20 0 D 0 acks 0.0 0.0 0.0 0.0 0.0 3 | TB 0 Long 12 TFL 0.0 0.0 1.0 | Punting Punt Returns Giles Jackson Kick Returns Tackles Edefuan Ulofoshio Makell Esteen Dominique Hampton | No. No. 1 No. UA- 2 1-2 0-2 | Yds A 1 2 2 | Avg Yards 7 Yards Total 3 3 3 2 | Lor | FD 0 FD 0.0 0.0 0.0 0.0 | L | ong 7 ong TFL 0.0 0.0 0.0 1.0 |

